

# Michigan Independent Colleges & Universities

Private colleges, public purpose

Robert LeFevre, MICU President

Presentation for the Michigan House Higher Education Committee - 4/12/23

- MICU introduction
- College enrollment in Michigan
  - Financial aid utilization
- Student debt and the cost of college
  - Building the future workforce

#### MICHIGAN'S INDEPENDENT, NOT-FOR-PROFIT COLLEGES AND UNIVERSITIES



- 20. Olivet College

M. Midland 13. Finlandia University

14. Hope College

15. Kalamazoo College

18. Madonna University

17. Lawrence Technological University

- 21. Rochester University

- 25. Walsh College





















































# • 25 institutions

- 70,000 students
  - 20% of the state's bachelor's seeking undergrads & 30% of state's bachelor's seeking undergrads over the age of 25.

- 16,850 degrees & certificates/yr
  - o 20% of the state's bachelor's degrees annually

- 10% of undergrads transferred from a community college
- 11:1 Student to faculty ratio

3 out of 10 undergraduates receive Pell grants



6 out of 10 students are women 6 out of 10 degrees are awarded to women



4 out of 10 students are people of color 4 out of 10 degrees are awarded to students of color



#### Sector comparison

#### **Pell Students**

- 28% Public Universities
- 30% Community Colleges

#### Women

- Public Universities
  - 55% enrolled
  - 56% of the degrees
- Community Colleges
  - 60% enrolled
  - 60% of the degrees

#### Students of Color

- Public Universities
  - 32% enrolled
  - 33% degrees/certificates
- Community Colleges
  - 36% enrolled
  - 29% degrees/certificates

The college enrollment cliff is dramatic, with fewer and fewer high school grads and fewer of those choosing to attend college.

# 66% down to 52%

30,000 fewer students enrolling each year

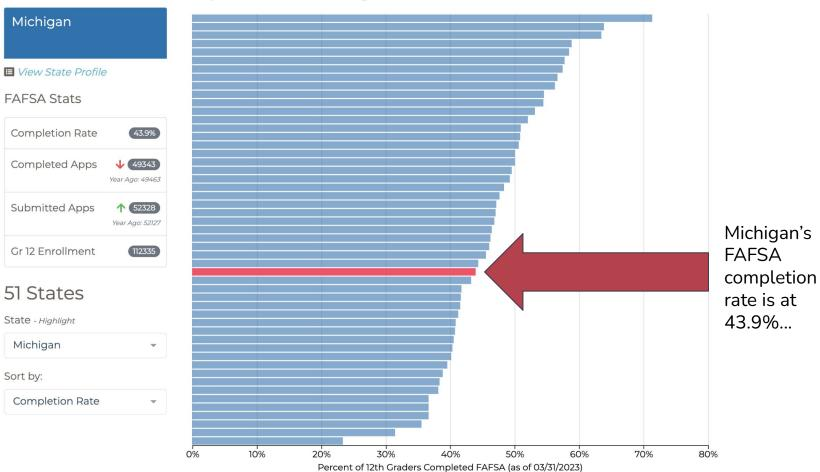
=

5 freshman classes at independent colleges

2009/2010 compared to 2021/2022

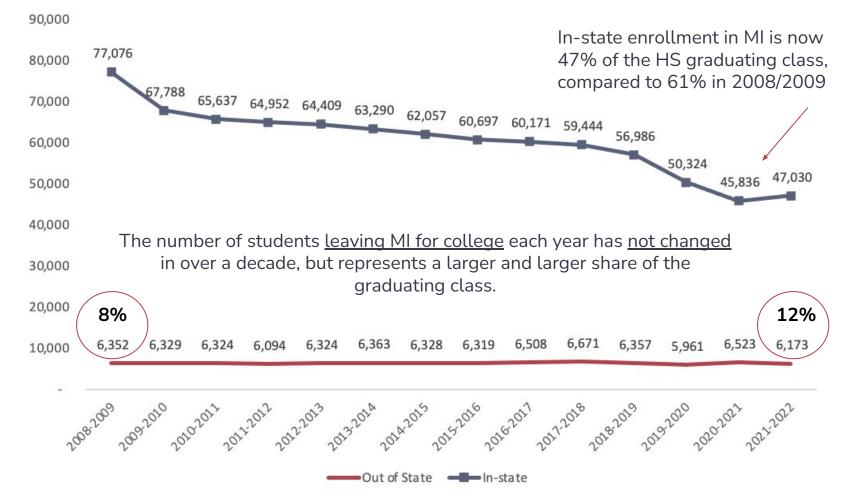
Enrollment in college or university w/in 12 months of HS graduation

### Current FAFSA Completion Rates by State



Download

### College Enrollment w/in 6-months of HS graduation in Michigan

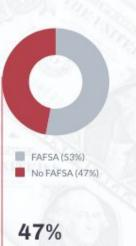


#DOUBLEPELL

The class of 2022 in Michigan left \$93,535,584 Pell dollars on the table

Michigan ranks in the **bottom** 11 states nationally for unclaimed Pell funds. 50,000 Michigan high school grads never filled out a FAFSA.

20,605 students in the class of 2022 in Michigan were <u>likely Pell</u> eligible and never filled out a <u>FAFSA</u>. If they had, they may have been able to afford (and attend) college.



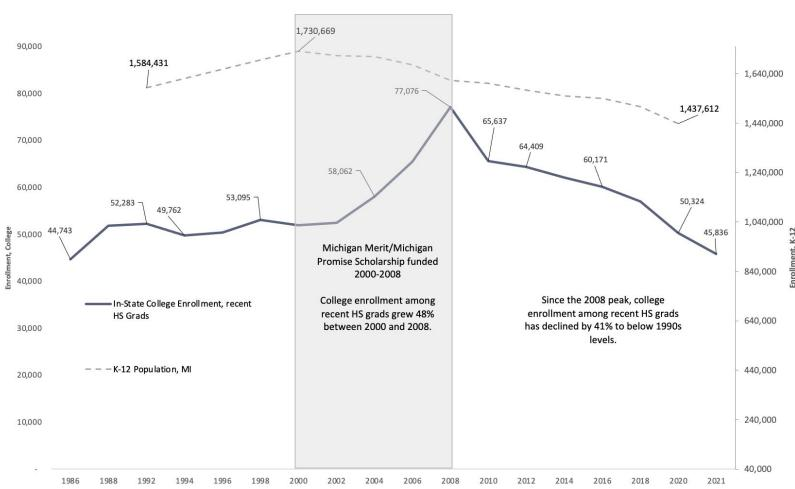






\*Data from National College Attainment Network

Enrollment in MI, Recent MI High School Graduates Enrolled in College and K-12 Population



## Undergrad Enrollment 2011 to 2021 - Michigan

**All Undergrads** 

-15%
4-year enrollment

-41%

CC enrollment

**Black Students** 

-31%

4-year enrollment

-51%

CC enrollment

11% of the college population to 9%

14.1% of the Michigan population

**Hispanic Students** 

+66%

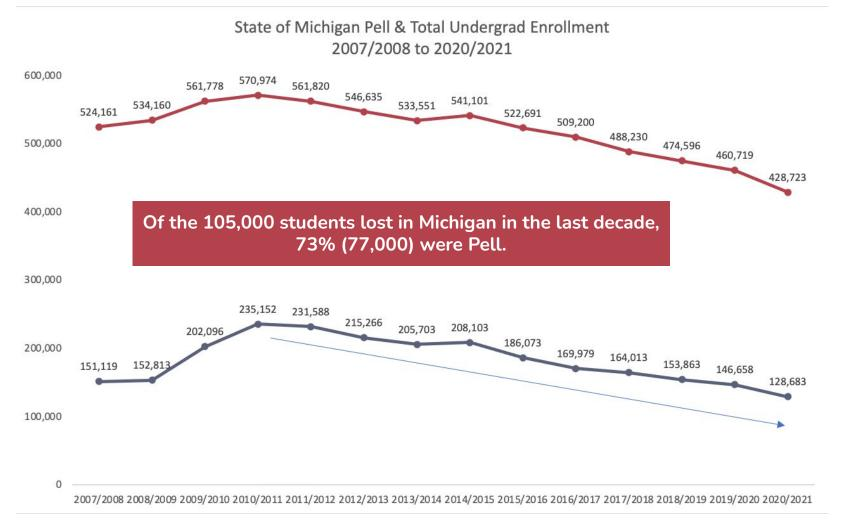
4-year enrollment

+21%

CC enrollment

3% of the college population to 6%

5.6% of the Michigan population



### Student grants and scholarships - independent colleges MI

97%

33%

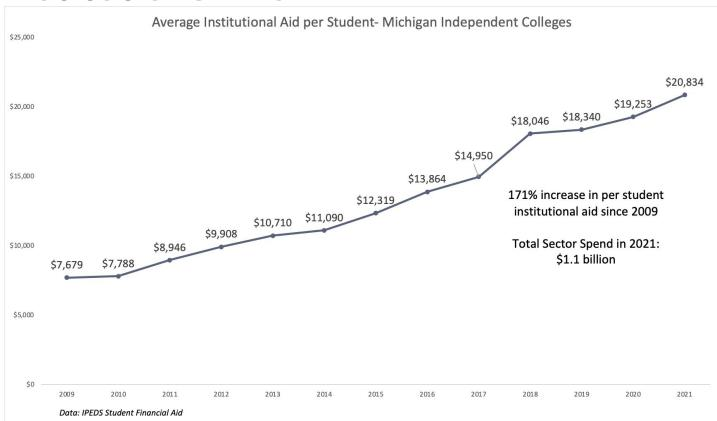
79%

Institutional aid (grants & scholarships from the college or university)

Michigan tuition grant recipients

<u>Projected</u> incoming freshman class with Michigan Achievement Scholarship

### **Institutional Aid**





Michigan currently has about 60k students receiving roughly \$140 million in financial aid from 7 different programs (not including ReConnect)

The Michigan Achievement Scholarship will nearly double the number of students in the system in the 1st year alone and will triple the number of students with aid once fully implemented.

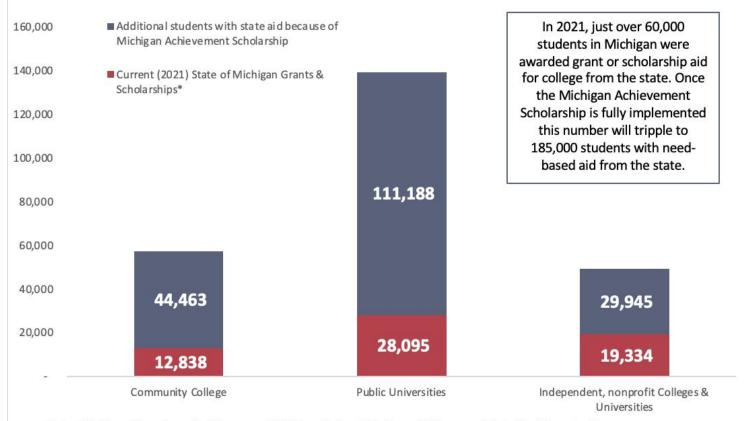
#### **Current Students Receiving State of MI Financial Aid**

All Institutions	Community	Public	Independent
	Colleges	Universities	Colleges
60,267	12,838	28,095	19,334

#### **New Students Projected with Achievement**

All Institutions	Community	Public	Independent
	Colleges	Universities	Colleges
185,596	44,463	111,188	29,945

#### Students with State of Michigan Grants & Scholarships for College

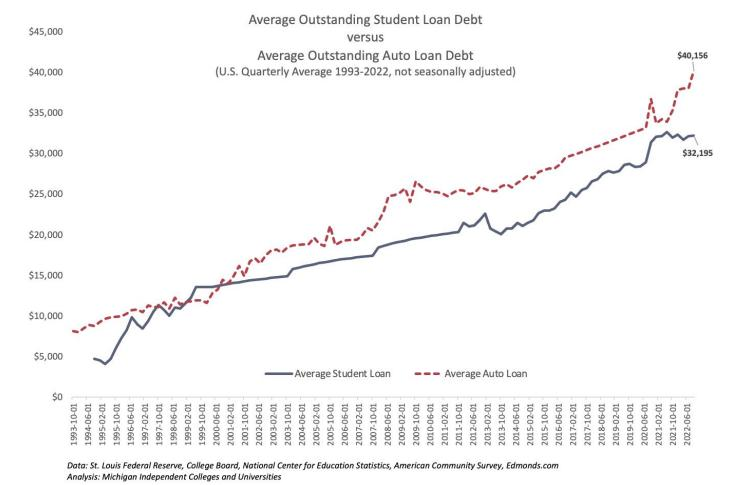


Data: Michigan Department of Treasury, MICU analysis of Michigan Achievement Scholarship projections
\* Community College data does not include ReConnect enrollment

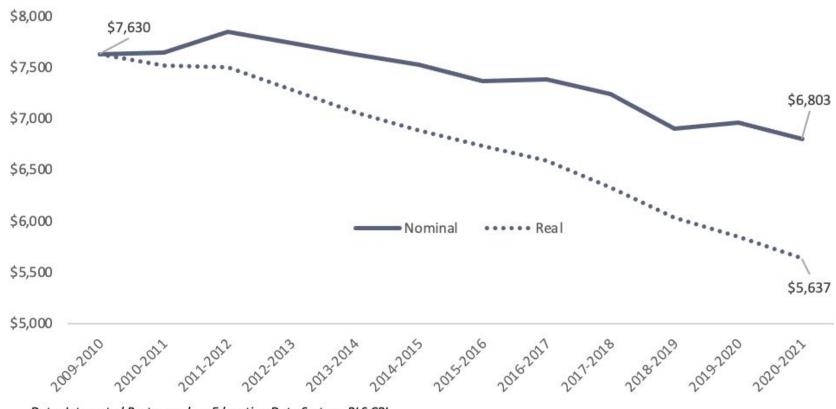
# Student Debt- current students

- 54% of undergrads used federal loans in 2021
- 46% of undergrads <u>DO NOT</u> have loans (federal)
- Average loan = \$6,803
  - 11% less in nominal terms and 26% less in 2021 compared to
     2009 in real terms

- Average debt for bachelor's degree recipient in MI- \$30k
  - (Parent-PLUS loans and private loans are not included)



### Average Annual Undergrad Loans Per Student - Michigan



Data: Integrated Postsecondary Education Data System, BLS CPI Analysis: Michigan Independent Colleges & Universities

# Student Debt- National picture

- 56% of debt is owed by graduate students
  - 3% of those with a grad degree owe 20% of the total debt
- 29% of debt is owed by those who used it for a bachelor's
- 7% for associate's degree
- 8% of debt holders never completed

# Student Debt- All MI debt holders

- 73% of borrowers owe less than \$30k
- 51% of borrowers owe less than \$15k
- 58% of defaults are for amounts below \$8,600

Completion matters, students who don't graduate are 3x more likely to default

# Loan Interest Savings: Achievement

- Average student should receive about \$20,000 from MAS, saving the equivalent in loans
- They would also save about \$18,651 in loan interest. Nearly the same amount as the principal
- An estimated 40,000 will receive the MAS in its first year, starting this fall 2023
- For this cohort of students, the scholarship will save \$740 million in loan interest
   payments

# Declining cost of college

Despite population rhetoric and the "sticker price" of college, the real cost for families is declining in Michigan. \*\*We use average net price of attendance because it includes all costs of attending college, room & board, books, etc. and not just tuition and fees.

For all undergraduate students attending a 4-year institution, the average net price of attendance in 2012 was \$16,410. In 2021 this rose 16% to \$18,851.

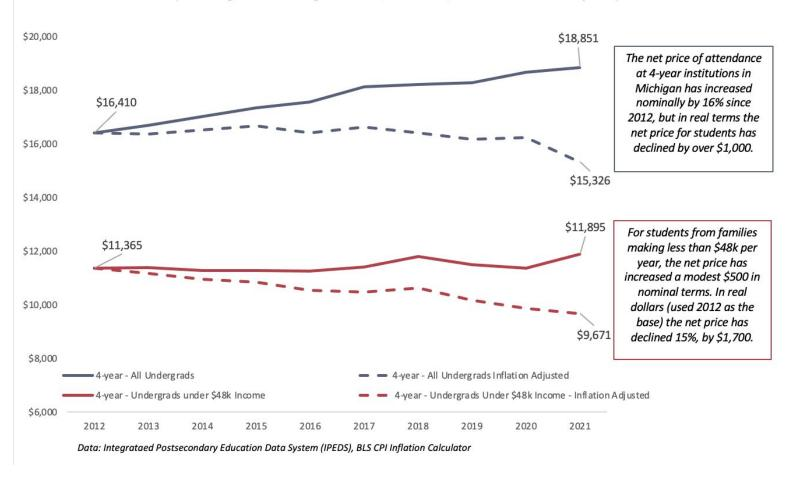
If adjusting for inflation, the 2021 net price in 2012 dollars was actually \$15,326. 15% less than the cost in 2012.

For the poorest students, those from families making \$48k or less annually the net price in nominal terms has not changed, growing a small margin from \$11,365 in 2012 to \$11,895 in 2021.

Adjusting for inflation, the 2021 cost of attendance for students with families making \$48k or less dropped 15%, to \$9,671.

#### Net Price of Attendance - 4-year Institutions in MI

(All Undergrads and Undergrads Under \$48k Income, Nominal and Inflation Adjusted)



#### MICHIGAN'S INDEPENDENT, NOT-FOR-PROFIT COLLEGES AND UNIVERSITIES



C. Muskegon

Port Huron, CIM

12. Davenport University

M. Midland 13. Finlandia University

14. Hope College

15. Kalamazoo College

18. Madonna University

9. College for Creative Studies

J. Grand Rapids - W.A. Lettinga

17. Lawrence Technological University

7. Calvin University

Free-tuition programs associated with Michigan Achievement **Scholarship** 



- Olivet College
- 21. Rochester University

- 25. Walsh College

MICHIGAN INDEPENDENT











































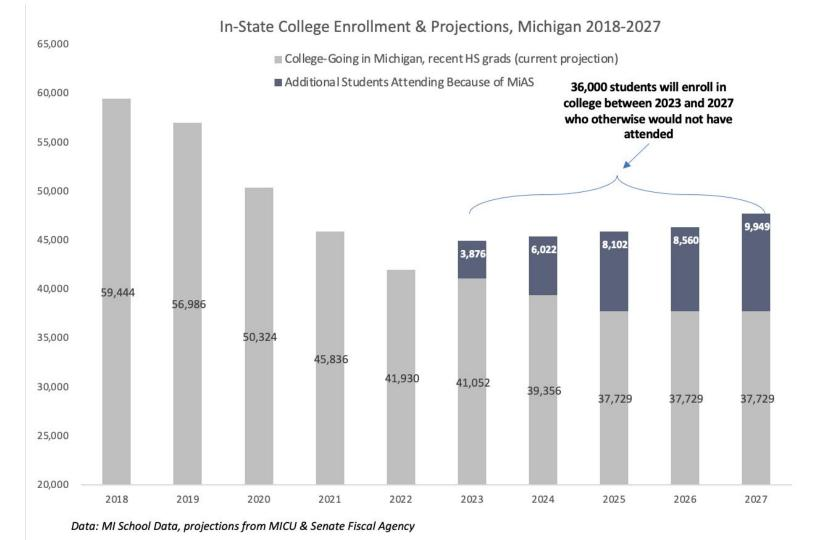














# Thank you!

# **Questions?**

Robert LeFevre rlefevre@micolleges.org

Colby Spencer Cesaro ccesaro@micolleges.org